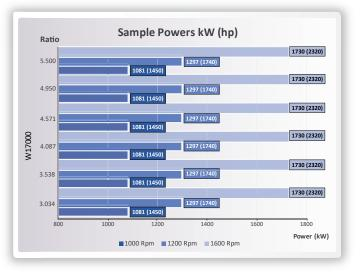




Model		W17000						
Power/RPM	kW/RPM (hp/RPM)	Maximum rated input	kW (hp)	Ratio	Maximum input RPM			
		1946 (2610)		4,087				
1,08	21			4,571	1800			
(1,45				4,950	1000			
				5,500				
Dry weight	kg(lb)	3500 (7720)						
SAE bell		Free standing						
Туре		Vertical offset						
Kinematics		Non Reversible, Engine Wise and Counter Engine Wise						



Description

- Robust design and easy onboard maintenance.
- Robust design also withstands continuous duty in workboat, dredger applications.
- Fully works tested, reliable and simple to install.
- Reverse reduction marine transmission with hydraulically actuated multi-disc clutches.
- Case hardened and precisely ground gear teeth for long life and smooth running.
- Robust cast iron casing for direct or remote mounting.
- Emergency "get home" capability.
- Design, manufacture and quality control standards comply with ISO.
- Suitable for twin installation with 100% rated power in ahead and astern condition.

Standard Equipment

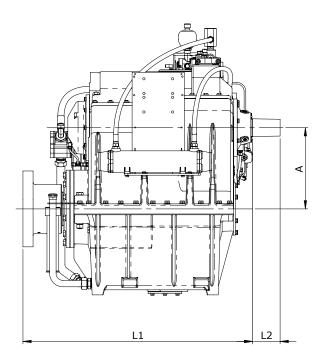
- Oil cooler complete with fittings and flexible hoses.
- Integrated Brackets.
- Free Standing.
- Lube Oil Pump.

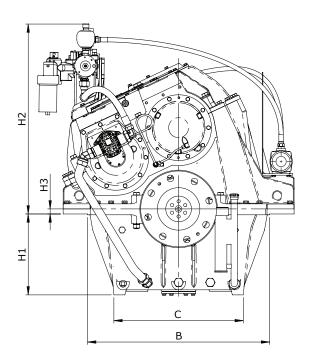
Option

- Engine-matched torsional coupling.
- Propeller shaft flange and coupling bolt set.
- Classification by all major Classification Societies on request.
- PTO (live or clutchable).
- Electric trolling valve for slow-speed drive.
- Shaft brake.
- Electric clutch control.

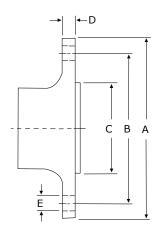








Model	Bell Housing	A B C H1 H2 H3 L1 L2							Dry Weight	
	SAE N °	Dimensions in mm							kg(lb)	
W17000	Free standing	482	1080	768	480	1160	-30	1353	130	3500(7720)



Output Coupling dimension										
А			вС		D		Bolt Holes			
							No.	Diameter (E)		
mm	inch	mm	inch	mm	inch	mm	inch	NO.	mm	in
450	17,7	375	14,8	250	9,8	60	2,4	8	39	1,53

Masson Marine products are available all over the world through our network of dealers

Dealer:



f www.masson-marine.com in contact@masson-marine.com

5 rue Henri Cavallier

